## E M P O W E R I N G YOUTIANSFORMING

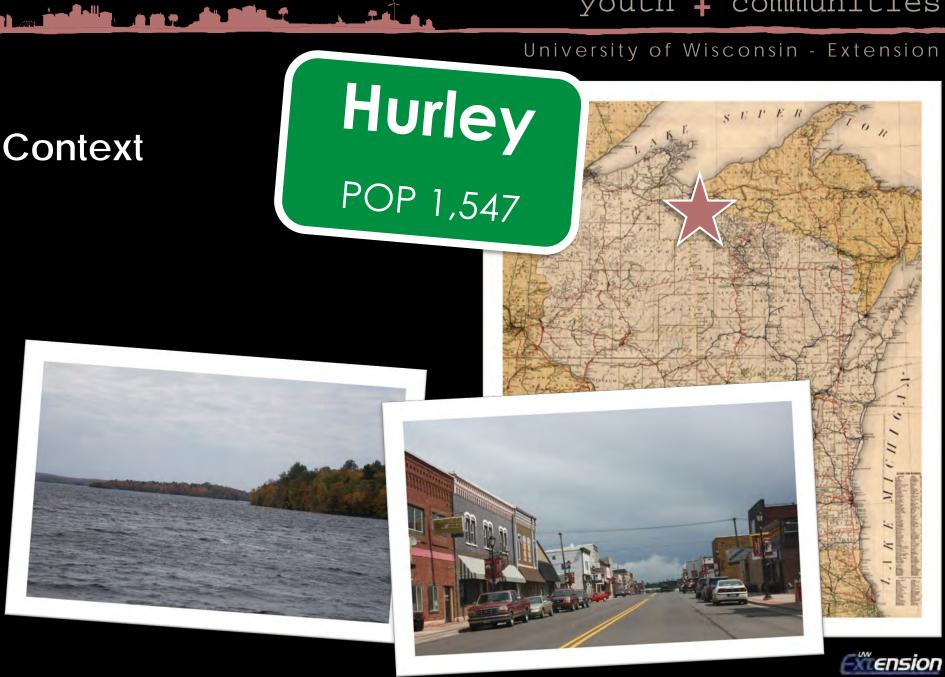
# communities



Neil Klemme, UWEX-Iron County Community Youth Development Educator

Todd Johnson, UWRF-Land Use + Community Development Specialist





#### Response: Youth-Led Placemaking

- Outputs: youth-led planning & design process
- Outcomes: community engagement & youth leadership



#### Process: Youth-Led Community Design Charrette

- Charrette:
  - Site Tours
  - Vision Sketch
  - Design Alternatives
  - Presentation
- Summary Report
- Implementation



**Charrette: Site Tours** 





**Charrette: Vision Sketch** 












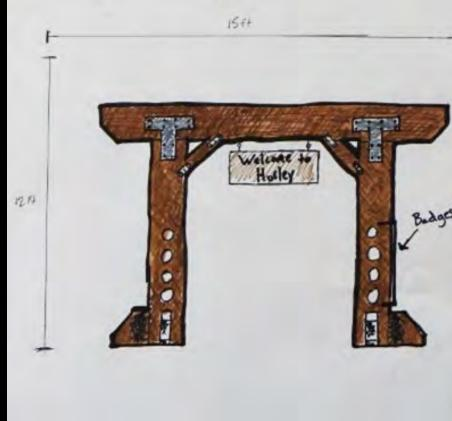
















**Charrette: Presentation** 



#### Outcomes: Iron County Regional Trail Committee



"The youth working with professional landscape architects created a very impressive and very real design product. It was amazing how quickly they organized community input into something that was creative and feasible."

- Iron County Regional Trail Committee Co-Chairs



#### Outcomes: Iron County Regional Trail



"Sometimes we need a fresh set of eyes so we can see our own community in a new and exciting way." - Will Andresen, Iron County



**Outcomes: Social Capital** 

"By creating places for youth in community, like the Design Charrette, we are providing opportunities to develop social capital and allowing our community to see youth as part of the solution rather than as the problem."

-Neil Klemme, Iron County 4-H Educator



Why Youth & Community Development?

Successful youth development efforts involve participating in and contributing to the wider community.

Recent research on successful community change and sustainable community development identifies youth engagement as a critical element in the process.



#### **Communities Spiral Up**

Youth on the County Board, committees, Youth and adults develop new ways community boards, youth and adults work of thinking about the importance of collaboratively for community change. youth as a community resource. Community Design Charrette, youth The Community project develops worked side by side with adults from a bridging social capital between the local non motorized trail committee to youth group and community develop design for trail/trailhead. organizations. Youth First Impressions, youth worked Youth develop partnerships with independently to provide feedback to a other groups to complete the project. partnering community looking for change. Mercer High School students worked to Youth identify projects that impact create promotional materials that had an the common good. impact on tourism in Iron County. Youth develop bonding social capital The Iron County Summer Camp Planning working on a project together and Team develops camp program and assists build trust among them. Camp Director with counselor selection.




#### Outcomes: Design Wisconsin Program



Neil Klemme neil.klemme@ces.uwex.edu

Todd Johnson todd.johnson@uwrf.edu



https://blogs.ces.uwex.edu/community

